

NEW STUDENT REGISTRATION




New Student Registration

This guide is to assist students in creating a NelsonNet student account.
Image: Comparison of the parameters of the parameters

Students will require a student access code in order to register an account with NelsonNet. Your access codes is located at the back of printed books or can be purchased in a student access card.

Step one

Go to <u>www.nelsonnet.com.au</u> and select "Create a new student account"




Step two

Complete all of the details and click "Save"

File Edit Vie	ew Favorites Tools He	lp 🗙 🎭 Conver	t 👻 🔂 Select		
		n 🔽 Suggested Sites 🔻 🖉 Free Hotma			
	gistration NelsonNet Dashbo			🏠 🔹 🔝 🐇 🖃 🖶 👻 Page 🖬 Si	afety 🔹 Tools 👻 🔞
				• NELSO	NI
	M ne	isonnet		NELSO CENGAGE	Learning
	Home				
	My Details				
	First name*:				
	Last name*:				
	Email*:				
	My School				
	Country*:	AUSTRALIA	~		
	State*:	Please Select	▼		
	School/College*:		Q	Can't find your school?	11
	School/College .		~	Please contact customer service if your school is not available in the list for selection. We may	
	Security:			be experiencing technical issues or your school might be new to NelsonNet.	
	Password*:				
	Retype Password*:				
	Security Question*:		Q		
	Security Answer*:				
			SAVE		


Step three

Click onto "My Bookshelf"



Step four

Enter your student access code into the field indicated and then click "Add Title"



The student resources available for this book are visible under "Resources".

To access them, simply click onto the desired resource.

